CHLOE BAWDEN

HOW I WENT FROM 9-5 COMPUTER WORK TO DIRT UNDER MY NAILS EVERYDAY.

RIN AUSTRALIA RGARET ROBARO WESTE AUSTR WALKING ON

YETI

mines the series

RWSL

RADER AUSTRALIA RGARET BAUSTR WESTERN AUSTR

WALKING ON

1

2

STOP-

YETI

RWSL

- Certificate III in Horticulture
- State Government investment -Subsidised courses
- Hands on learning
- Range of skills to give students a good foundation for further learning




- Certificate III in Horticulture
- State Government investment -Subsidised courses
- Hands on learning
- Range of skills to give students a good foundation for further learning



- Certificate III in Horticulture
- State Government investment -Subsidised courses
- Hands on learning
- Range of skills to give students a good foundation for further learning



- Certificate III in Horticulture
- State Government investment -Subsidised courses
- Hands on learning
- Range of skills to give students a good foundation for further learning



- Certificate III in Horticulture
- State Government investment -Subsidised courses
- Hands on learning
- Range of skills to give students a good foundation for further learning



- Certificate III in Horticulture
- State Government investment -Subsidised courses
- Hands on learning
- Range of skills to give students a good foundation for further learning




- Certificate III in Horticulture
- State Government investment -Subsidised courses
- Hands on learning
- Range of skills to give students a good foundation for further learning



- Certificate III in Horticulture
- State Government investment -Subsidised courses
- Hands on learning
- Range of skills to give students a good foundation for further learning



- Short placement
- Far north Western Australia
- Tropical fruit zone
- Seed collecting
- Quality inspections
- Pest and disease reporting



- Short placement
- Far north Western Australia
- Tropical fruit zone
- Seed collecting
- Quality inspections
- Pest and disease reporting



- Short placement
- Far north Western Australia
- Tropical fruit zone
- Seed collecting
- Quality inspections
- Pest and disease reporting



- Short placement
- Far north Western Australia
- Tropical fruit zone
- Seed collecting
- Quality inspections
- Pest and disease reporting



- Short placement
- Far north Western Australia
- Tropical fruit zone
- Seed collecting
- Quality inspections
- Pest and disease reporting



- Short placement
- Far north Western Australia
- Tropical fruit zone
- Seed collecting
- Quality inspections
- Pest and disease reporting















ELLENBY MISSION

Our mission is to grow trees with innovation, care, and pride - to benefit our society and the environment, now and in the future.

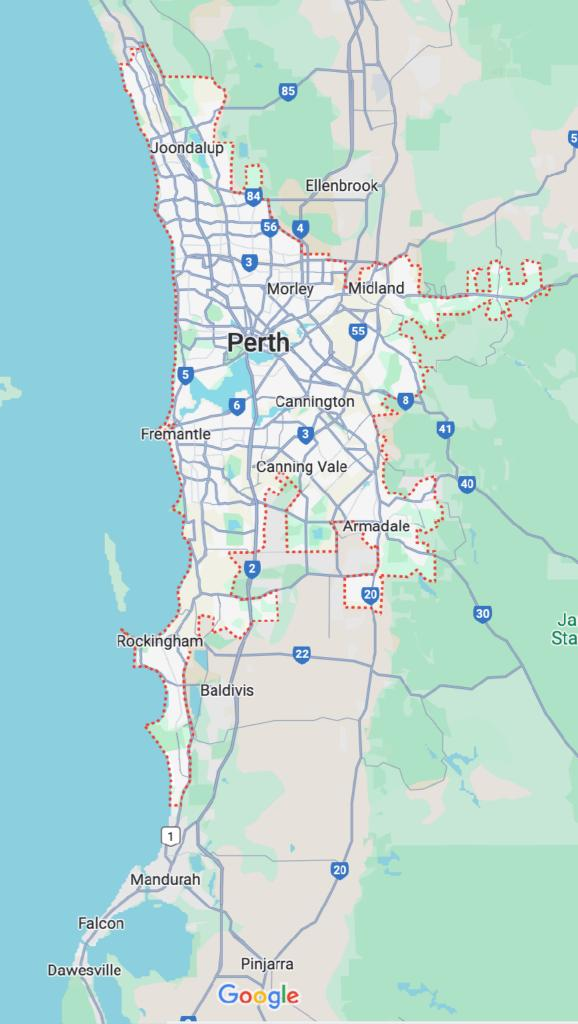
ELLENBY VISION

To strengthen and lead our Greenspace Industries and to inspire the creation of climate resilient landscapes with the aim of increasing our urban green infrastructure.



PERTH ENVIRONMENT ISSUES

- Urban sprawl and canopy loss.
 Perth metro urban canopy averages 16% canopy, some suburbs as low as 1%.
- The Swan Coastal Plains our naturally very sandy, hydrophobic soils covers much of the metropolitan area.
- A shrinking ground water table.
- Pests Shot Hole Borer currently destroying many of our large old trees, reducing our canopy even more.
- Changing climate.



- Individually irrigated pots
- Mulching
- Cover crops water retention, organic matter and good soil biome
- Pruning material as mulch
- Focus on root structure Rootmaker ®
- Mycorrhizal powder
- Soil testing
- Every tree is checked pests and diseases before leaving the farm
- Integrated Pest Management program



- Individually irrigated pots
- Mulching
- Cover crops water retention, organic matter and good soil biome
- Pruning material as mulch
- Focus on root structure Rootmaker ®
- Mycorrhizal powder
- Soil testing
- Every tree is checked pests and diseases before leaving the farm
- Integrated Pest Management program




- Individually irrigated pots
- Mulching
- Cover crops water retention, organic matter and good soil biome
- Pruning material as mulch
- Focus on root structure Rootmaker ®
- Mycorrhizal powder
- Soil testing
- Every tree is checked pests and diseases before leaving the farm
- Integrated Pest Management program



- Individually irrigated pots
- Mulching
- Cover crops water retention, organic matter and good soil biome
- Pruning material as mulch
- Focus on root structure Rootmaker ®
- Mycorrhizal powder
- Soil testing
- Every tree is checked pests and diseases before leaving the farm
- Integrated Pest Management program



- Individually irrigated pots
- Mulching
- Cover crops water retention, organic matter and good soil biome
- Pruning material as mulch
- Focus on root structure Rootmaker ®
- Mycorrhizal powder
- Soil testing
- Every tree is checked pests and diseases before leaving the farm
- Integrated Pest Management program



- Individually irrigated pots
- Mulching
- Cover crops water retention, organic matter and good soil biome
- Pruning material as mulch
- Focus on root structure Rootmaker ®
- Mycorrhizal powder
- Soil testing
- Every tree is checked pests and diseases before leaving the farm
- Integrated Pest Management program



- Individually irrigated pots
- Mulching
- Cover crops water retention, organic matter and good soil biome
- Pruning material as mulch
- Focus on root structure Rootmaker ®
- Mycorrhizal powder
- Soil testing
- Every tree is checked pests and diseases before leaving the farm
- Integrated Pest Management program



- Individually irrigated pots
- Mulching
- Cover crops water retention, organic matter and good soil biome
- Pruning material as mulch
- Focus on root structure Rootmaker ®
- Mycorrhizal powder
- Soil testing
- Every tree is checked pests and diseases before leaving the farm
- Integrated Pest Management program



- Collecting and processing material for cuttings and grafting
- Selecting seedlings based on root structure to pot into Rootmaker tubes
- Monitoring plant health
- Record keeping
- Maintaining Rootmaker tubes up to 19L Rootbuilders
- Soil testing
- Applying fertiliser, mycorrhizal powder and mulch
- Spot spraying weeds monthly
- Monitoring pests bug releases



- Collecting and processing material for cuttings and grafting
- Selecting seedlings based on root structure to pot into Rootmaker tubes
- Monitoring plant health
- Record keeping
- Maintaining Rootmaker tubes up to 19L Rootbuilders
- Soil testing
- Applying fertiliser, mycorrhizal powder and mulch
- Spot spraying weeds monthly
- Monitoring pests bug releases



- Collecting and processing material for cuttings and grafting
- Selecting seedlings based on root structure to pot into Rootmaker tubes
- Monitoring plant health
- Record keeping
- Maintaining Rootmaker tubes up to 19L Rootbuilders
- Soil testing
- Applying fertiliser, mycorrhizal powder and mulch
- Spot spraying weeds monthly
- Monitoring pests bug releases




- Collecting and processing material for cuttings and grafting
- Selecting seedlings based on root structure to pot into Rootmaker tubes
- Monitoring plant health
- Record keeping
- Maintaining Rootmaker tubes up to 19L Rootbuilders
- Soil testing
- Applying fertiliser, mycorrhizal powder and mulch
- Spot spraying weeds monthly
- Monitoring pests bug releases



- Collecting and processing material for cuttings and grafting
- Selecting seedlings based on root structure to pot into Rootmaker tubes
- Monitoring plant health
- Record keeping
- Maintaining Rootmaker tubes up to 19L Rootbuilders
- Soil testing
- Applying fertiliser, mycorrhizal powder and mulch
- Spot spraying weeds monthly
- Monitoring pests bug releases



- Collecting and processing material for cuttings and grafting
- Selecting seedlings based on root structure to pot into Rootmaker tubes
- Monitoring plant health
- Record keeping
- Maintaining Rootmaker tubes up to 19L Rootbuilders
- Soil testing
- Applying fertiliser, mycorrhizal powder and mulch
- Spot spraying weeds monthly
- Monitoring pests bug releases



- Collecting and processing material for cuttings and grafting
- Selecting seedlings based on root structure to pot into Rootmaker tubes
- Monitoring plant health
- Record keeping
- Maintaining Rootmaker tubes up to 19L Rootbuilders
- Soil testing
- Applying fertiliser, mycorrhizal powder and mulch
- Spot spraying weeds monthly
- Monitoring pests bug releases



- Collecting and processing material for cuttings and grafting
- Selecting seedlings based on root structure to pot into Rootmaker tubes
- Monitoring plant health
- Record keeping
- Maintaining Rootmaker tubes up to 19L Rootbuilders
- Soil testing
- Applying fertiliser, mycorrhizal powder and mulch
- Spot spraying weeds monthly
- Monitoring pests bug releases



- Collecting and processing material for cuttings and grafting
- Selecting seedlings based on root structure to pot into Rootmaker tubes
- Monitoring plant health
- Record keeping
- Maintaining Rootmaker tubes up to 19L Rootbuilders
- Soil testing
- Applying fertiliser, mycorrhizal powder and mulch
- Spot spraying weeds monthly
- Monitoring pests bug releases





























- 578 80